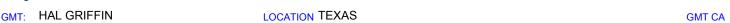
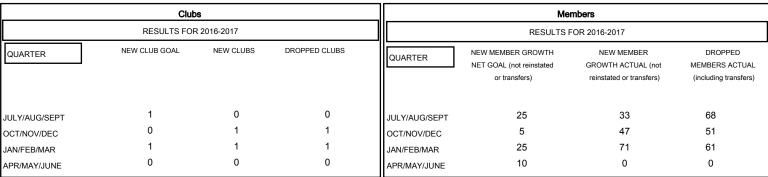


MONTHLY MEMBERSHIP PROGRESS REPORT

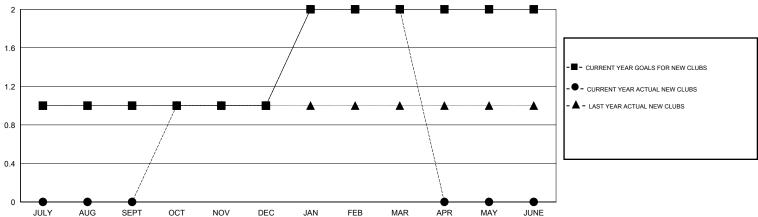
District 2 T2

Results as of: 3/31/2017

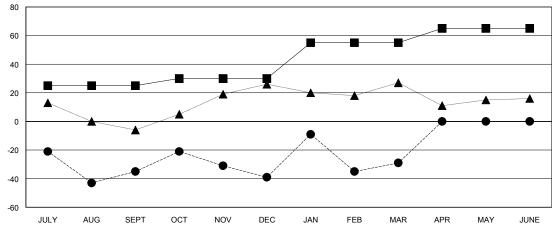








GOALS AND ACTUAL MEMBERS CUMULATIVE



■-	NEW MEMBER GROWTH NET GOAL	
•-	NEW MEMBER GROWTH ACTUAL	

- ▲ - LAST YEAR MEMBERSHIP ACTUAL

DROPPED CLUBS: 2	
DROPPED MEMBERS	
DECEASED	9
CLUB CANCELLED	13
OTHER	158
TOTAL	180

22 CLUBS OF 44 ADDED 1 OR MORE	GE
NEW MEMBERS	MA

CLICK HERE FOR CUMULATIVE
MEMBERSHIP DATA

<u>GENDER DISTRIBUTION</u>

MALE 986 (75.10%)

FEMALE 327 (24.90%)

TOTAL FAMILY UNIT MEMBERS 122

FAMILY MEMBERS PAYING HALF DUES

62